



#### Hydrometer



The hydrometer floats to the surface when

the alcohol is no longer effective and needs


to be changed.

The hydrometer remains submerged when the alcohol continues to be reusable.

## **Technical Specifications**

Dimensions	25 (W) x 24 (D) x 31 (H) cm 9.8 (W) x 9.4 (D) x 12.2 (H) in	Tank Size	25 (W) x 24 (D) x 20 (H) cm 9.8 (W) x 9.4 (D) x 7.9 (H) in
Weight	2.7 kg 6 lbs	Base Size	23 (W) x 23 (D) x 12 (H) cm 9.1 (W) x 9.1 (D) x 4.7 (H) in
Power Input	100-240VAC, 50-60Hz	Tank Volume	7 L
Rated Power	48 W	Time Control	3, 5, or 10 minutes







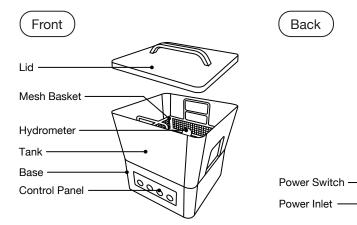




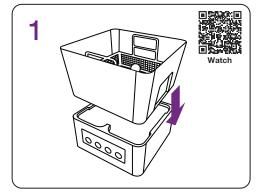


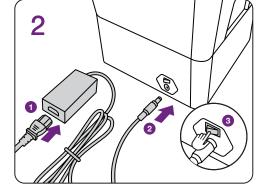
# **CLEANI** with **Tank**<sup>₽lus</sup> Quick Start Guide

### **Product Overview**











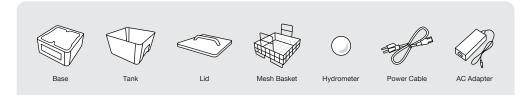
hydrometer in the tank.

ignition sources.

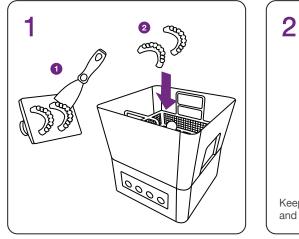


but should not exceed the middle bar of the handle.

### **Package Contents**

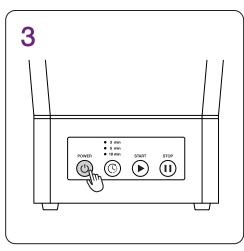


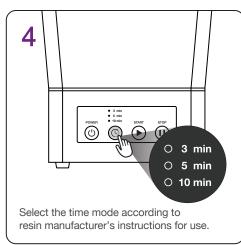
### **Cleaning Process**





and evaporation.

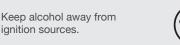








After cleaning is completed, remove and dry the applications by applying air to remove any remaining liquid.



Always wear gloves when handling alcohol or uncured resin.

Use UV-filtered lights in your workspace to prevent unintended curing.